

# **CORPORATE PRESENTATION**

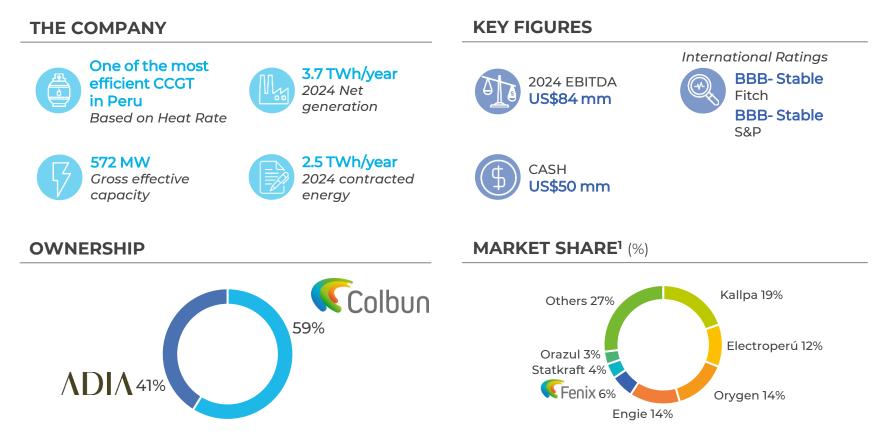
#### 4<sup>th</sup> Quarter 2024



## **COMPANY OVERVIEW**

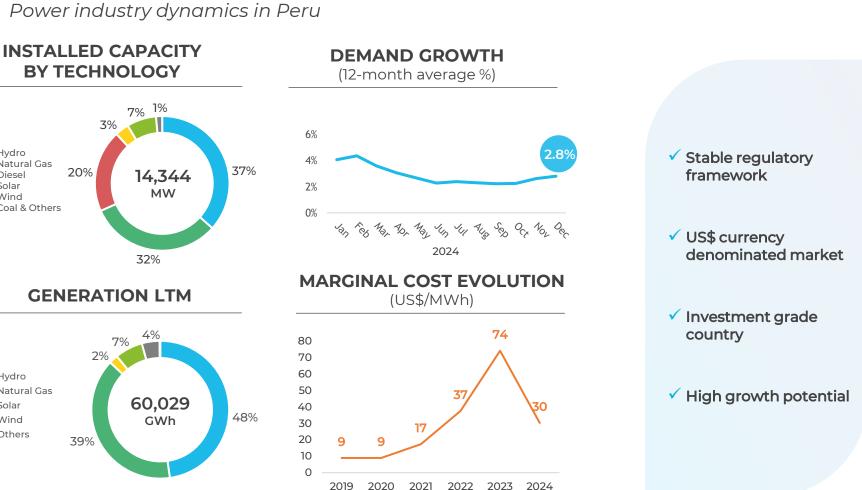
Fenix Power: a relevant & efficient CCGT in Peru





### MARKET OVERVIEW

Power industry dynamics in Peru



Note: All figures as of Dec-24.

39%

Hydro

Diesel Solar

Wind Coal & Others

 Hydro Natural Gas

Solar

Wind

Others

Natural Gas

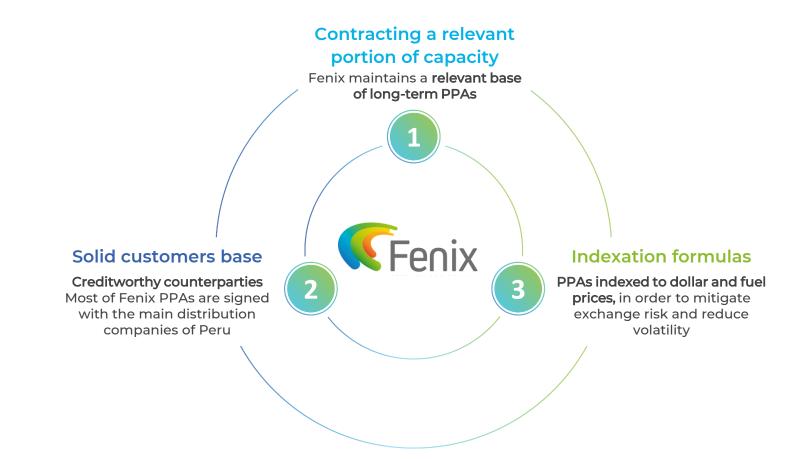
20%

**Fenix** 

### **COMMERCIAL STRATEGY**



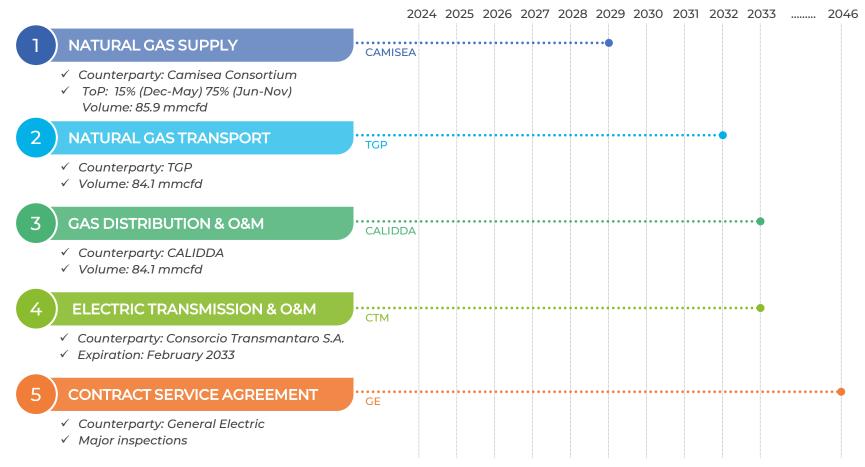
Commercial policy



## **COMMERCIAL STRATEGY**



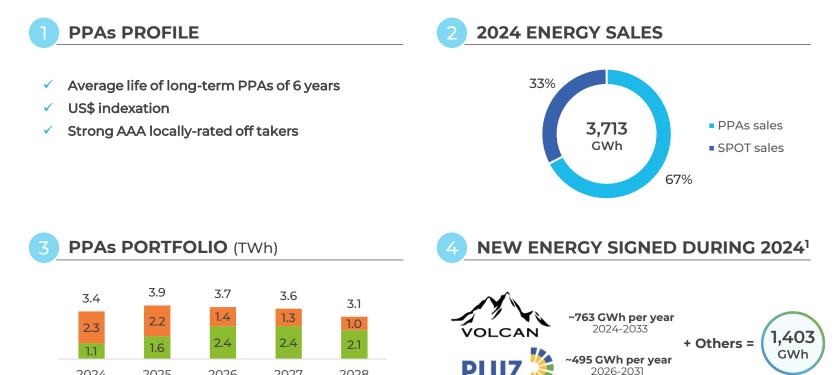
#### Operational long-term contracts



### **NEW CAPACITY SIGNED**



Stable cash flow profile supported by long-term PPAs



Note: All figures as of Dec-24.

2024

2025

2026

Regulated Customers Unregulated Customers

2027

<sup>1</sup>Note: Average per year. Calculation based on contracted MW and average Load Factors (Unregulated: [30-76]%; Regulated: [30-68]%).

2028

### **PIPELINE OF PROJECTS**



Power diversification matrix

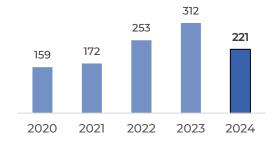


### **FINANCIAL REVIEW**



Financial figures



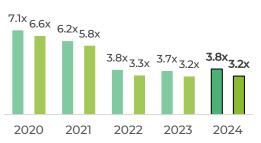










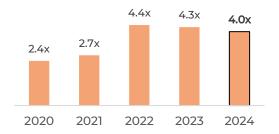


<sup>1</sup>Note: Tolls revenues and costs are presented on a net basis.

<sup>2</sup> Note: Includes financial leases.

Note: All figures as of Dec-24.

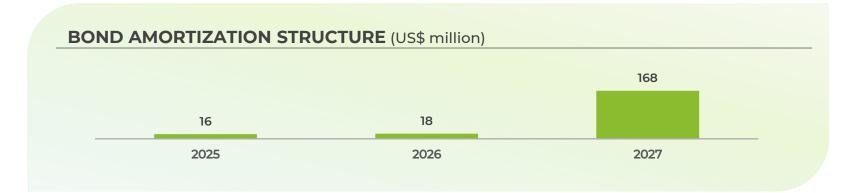
#### FINANCIAL EXPENSES COVERAGE (X)




### **FINANCIAL REVIEW**



Long-term debt profile





#### FENIX BOND ISSUANCE

- Amount outstanding: US\$202 mm
- Average life: 2.4 years
- Coupon: 4.3%
- Maturity: Sep-27
- Format: 144A/Reg S
- Repayment profile: Amortizing, bullet 44%
- 100% USD
- 100% Fixed rate

<sup>1</sup>Note: Includes LT Debt. Additionally, we have Committed Credit lines withdrawn (US\$20 mm).

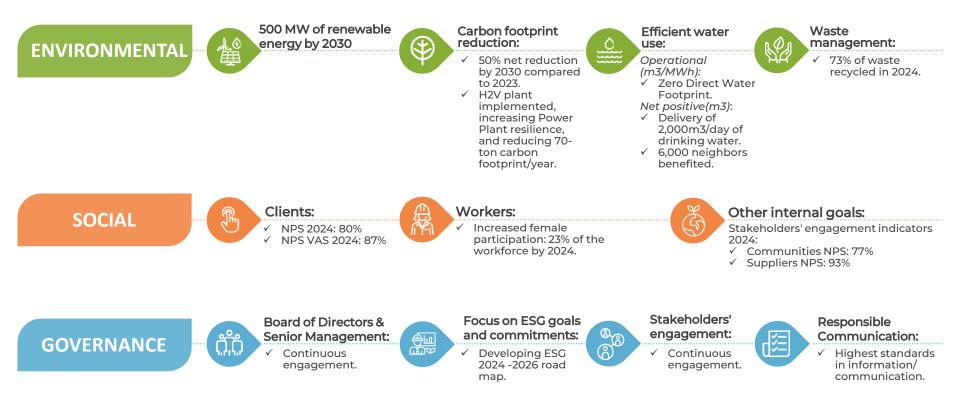
<sup>2</sup>Note: Accounted as financial debt according to IFRS16.

Note: All figures as of Dec-24.

### **SUSTAINABILITY**

#### ESG Milestones







# **CORPORATE PRESENTATION**

#### 4<sup>th</sup> Quarter 2024

